







## 2021 Year in Review

- 1,325,083 Total Visitation
- 29,748 Camping Nights, Up 35% from 2020

228 Lodging Nights, Up 19% from 2020







# Upcoming Small Maintenance and Repair Projects

• Paint the Interior of Shower Houses 1 & 2

• Install Hand Rail on Redesigned Shelter Stairway

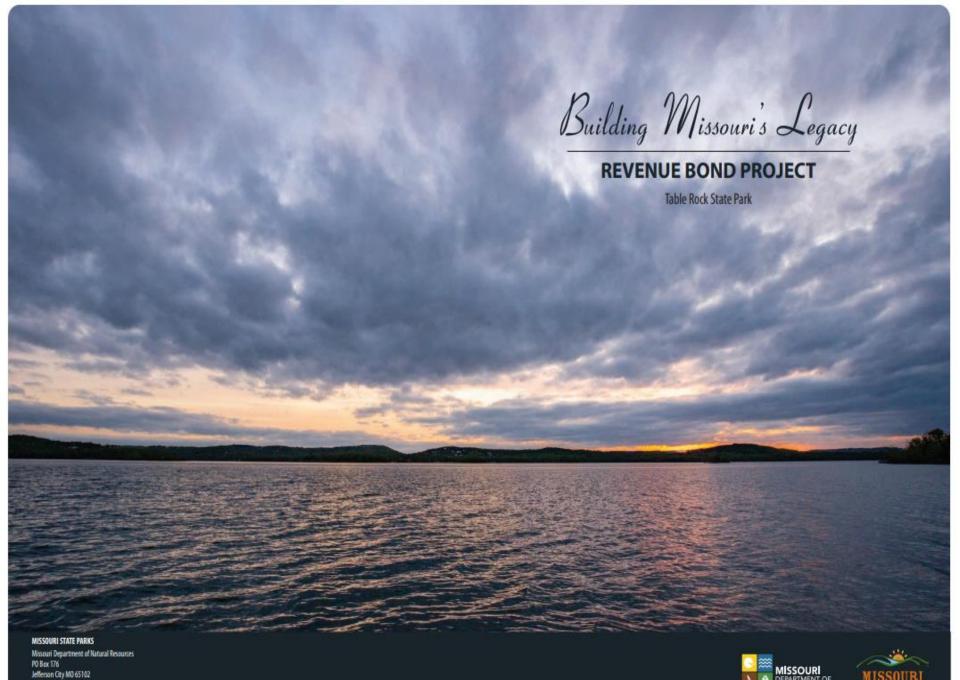
Rehab of the Shelter House Restroom

Prescribed Burn Sections of the Park













#### CAMPGROUND UPGRADE PROJECT

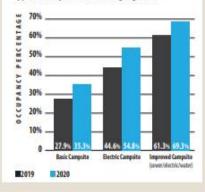
Table Rock State Park features one of the most popular campgrounds in the state park system (See Example A). The park features several sewer/electric/water campsites and they are the most popular sites in the park. The park is experiencing more demand for sewer/electric/water campsites. The proposed project involves completely removing 22 campsites where only electricity is available, and replacing those with 22 newly constructed sites offering 50-amp electric service, sewer and water connections. A campsite's life is typically 40 years.

The annual revenue generated by this proposed project will be approximately \$109,000 (See Example B). Revenue is estimated using current/electric/water rates and the average occupancy of comparable sewer/electric/water campsites at Table Rock State Park. The cost of the campground upgrade is estimated to be \$1.85 million (See Example C) with a payback of approximately 17 years.

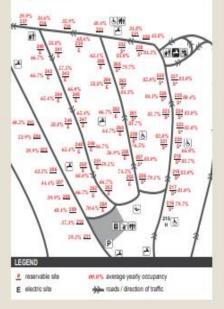
#### A. WHY PURSUE THIS PROJECT?

State park visitors continue to request additional campsites and increased campsite amenities. User data shows that campsites with these amenities have the highest occupancy and visitors stay longer. In response to user demand and age of existing infrastructure, the project is expected to be well-received and attractive to park visitors, while providing revenue opportunities to the park.

The graph below reflects percentage of nights occupied by site type. Information is based on sites available on more than 300,000 nights sold and approximately 1 million overnight guests.



The map below is a portion of Table Rock State Park's campground map, depicting the average percentage of occupancy per site for May through Sept. of 2020.



## B. WHAT IS THE REVENUE THAT WILL BE GENERATED BY THESE IMPROVEMENTS?

Existing 30-amp electric service campsites rent for \$23 a night. Renovated 50-amp sites offering sewer and water connections rent for \$37 a night. The increased rate and increased occupancy will generate more than \$109,000 annually.

#### CALCULATION FOR APPROXIMATE ADDITIONAL REVENUE

Number of Renovated Campsites	22
Rate Per Night	537
Average Annual Revenue Generated	\$189,132
Less Revenue of Existing Sites	(\$80,071)

TOTAL APPROXIMATE REVENUE GENERATED \$109,062

#### C. WHAT IS THE COST OF THESE IMPROVEMENTS?

Campground renovation projects with full hookup average \$55,000 per campsite. This includes the total cost of water, sewer, roads and electrical service.

#### ESTIMATED COSTS TO RENOVATE A CAMPGROUND TO IMPROVED, FULL HOOK-UP SITES

Construct 22 Campsites	\$1,335,950	
Infrastructure and Site Work	\$148,438	
Design and Bidding	\$169,994	
15% Contingency	\$200,393	

TOTAL PROJECT COST \$1,854,775

If you have additional questions or would like to receive more information on this project, contact Mike Sutherland, Director of Missouri State Parks, at 573-291-8766 or by email at mike sutherland/fildnr.mo.gov.











#### YURT PROJECT

Table Rock State Park features the first full-service yurt in the state parks system. This yurt has two bedrooms, bath, kitchen, living room, heating and air conditioning. The occupancy for this yurt has been extremely high since installation (See Example A). The proposed project is to add five additional full-service yurts to create the yurt village area in the park campground. The five 30' yurts would be installed on existing basic campsites.

The annual revenue generated by the proposed yurts is estimated to be \$141,700 (See Example B). Revenue is estimated using current yurt rates and occupancy for the existing full-service yurt at Table Rock State Park. The yurts are expected to last 20 years and cost \$800,000 (See Example C) to install. The anticipated payback for this project is less than six years.

#### A. WHY PURSUE THIS PROJECT?

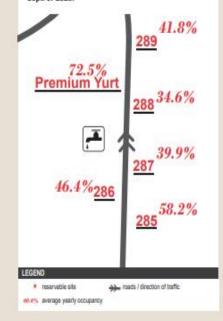
The full-service yurt at Table Rock State Park is extremely popular, exceeding 72% occupancy during the on-season and more than 90% occupancy on weekends. This proposal includes five additional full-service yurts on existing basic lakeside campsites. The premium yurts provide an adventurous state park lodging opportunity for families and groups.





Premium yurt interior

The map below is a portion of Table Rock State Park's campground map, depicting the average percentage of occupancy per site for May through Sept. of 2020.



#### B. WHAT IS THE REVENUE THAT WILL BE GENERATED BY THESE IMPROVEMENTS?

Basic campsites (offering no amenities) rent for \$13 a night. The new full-service yurts will rent for \$139 a night. The increased rate and the occupancy (as compared to the existing unit) will generate \$140,700 in revenue annually.

#### CALCULATION FOR APPROXIMATE ADDITIONAL REVENUE

TOTAL APPROXIMATE REVENUE GENERATED	\$140,718
Less Revenue of Existing Sites	(\$5,568
Average Annual Revenue Generated	\$146,286
Rate Per Night	\$139
Number of New Yurts	5
TOWN CONTRACTOR OF THE PARTY OF	

\$140,718

If you have additional questions or would like to receive more information on this project, contact Mike Sutherland, Director of Missouri State Parks, at 573-291-8766 or by email at mike sutherland@dnr.mo.gov.

C. WHAT IS THE COST OF THESE IMPROVEMENTS?

\$525,850

\$110,928

576,070

\$85,965

\$798,813

Missouri State Parks uses recently bid projects and

designers' estimates to calculate project costs.

5 Family Yurts (30' diameter)

Site Preparation

Design and Bidding

15% Contingency

TOTAL PROJECT COST











#### CABIN PROJECT

State park cabins are the most popular lodging option offered in the state park system. Based on the success of the full-service yurt at Table Rock, we are proposing the addition of eight full-service cabins. The cabins would be constructed between the existing park entrance and maintenance area where electric, water and sewer are all available. The cabins will consist of two four-bedroom units and six two-bedroom units.

The annual revenue generated by the cabins are estimated to be more than \$395,000 (See Example B). Revenue is estimated using current cabin rates in other state park and the occupancy of similar units. The proposed cabins should have a life of nearly 80 years and cost approximately \$4 million dollars (See Example C) with a payback of 10 years.

#### A. WHY PURSUE THIS PROJECT?

Cabins are the most popular lodging rental in the state park system. Lakeside cabins at Table Rock State Park are expected to be very popular based on the occupancy of the park's full-service yurt. Full-service cabins will provide a memorable overnight option for guests wanting to spend the night in the park and enjoy the many recreational opportunities available.

### B. WHAT IS THE REVENUE THAT WILL BE GENERATED BY THESE IMPROVEMENTS?

Comparable two-bedroom cabins in another state park, rent for an average of \$208.60 a night. Comparable four-bedroom cabins rent for an average of \$316.45 a night. Based on these rates, and occupancy of similar units, the cabins would generate more than \$395,700 annually.

#### **CALCULATION FOR APPROXIMATE ADDITIONAL REVENUE**

2 Four-Bedroom Cabins at \$316.45 Per Night \$113,508 6 Two-Bedroom Cabins at \$208.60 Per Night \$282,247

TOTAL APPROXIMATE REVENUE GENERATED \$395,755

#### C. WHAT IS THE COST OF THESE IMPROVEMENTS?

Missouri State Parks uses recently bid projects and designers' estimates to calculate project costs.

#### **ESTIMATED COSTS TO BUILD ADDITIONAL CABINS**

 Construct 2 Four-Bedroom Cabins
 \$840,000

 Construct 6 Two-Bedroom Cabins
 \$1,521,000

 Infrastructure and Site Work
 \$307,833

 Sewer and Fire Suppression
 \$497,250

 Design and Bidding
 \$399,156

 15% Contingency
 \$427,388

TOTAL PROJECT COST \$3,952,377

If you have additional questions or would like to receive more information on this project, contact Mike Sutherland, Director of Missouri State Parks, at 573-291-6766 or by email at mike sutherland@dn.mo.gov.

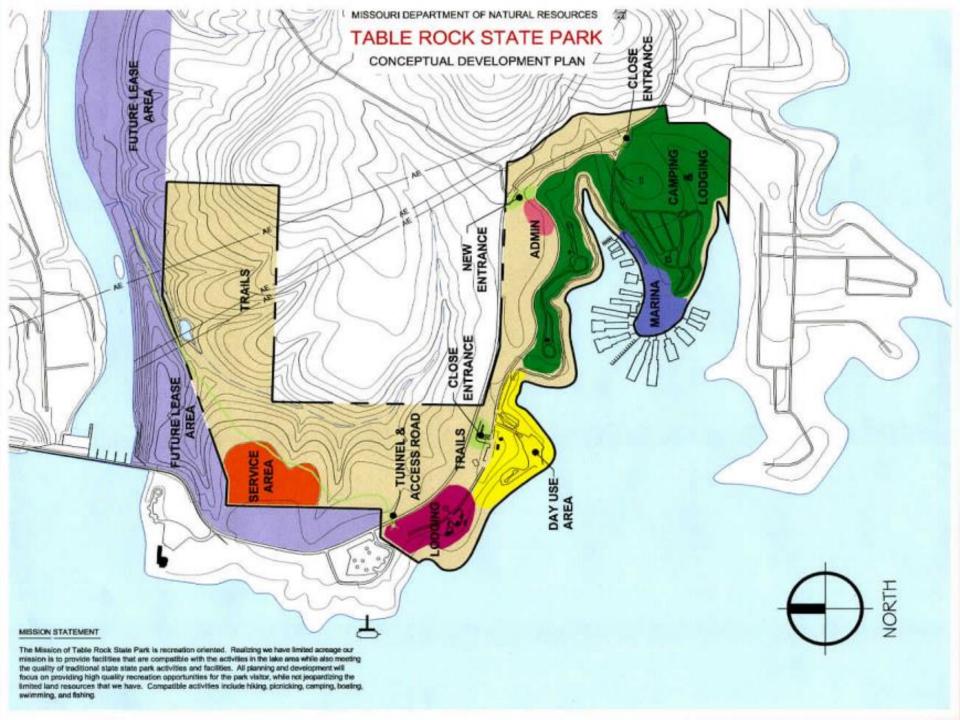














• 14 Events conducted over 17 days

• >3,700 Participants and Spectators, along with countless canines



## FY-22 Recycling

Aluminum: 67 lbs

Office Paper: 290 lbs

Newspaper: 45 lbs

Cardboard: 135 lbs

Plastic Bottles: 147 lbs

New campsite recycling program to begin during the off season of 2022



- 10,104 volunteer hours
  - 22 Camp hosts
  - 4 Individual Community
    Service Workers
  - 2 Service Groups







## Take the State Park Home

- Redesigned Gift Store
- Merch for both State Park Marina and Table Rock State Park





## Marina Fuel Tank Replacement

The marina replace their 2000 gal, 4000 gal, and 6000 gal fuel tank with a new 20,000 gal tank



## Yearly Flooding Strikes Again

• Heavy rains in early May caused a 12' rise in lake water.

Marina road was closed due to flooding

Alterations to dock walkways were made to continue operations.



